ELSEVIER

Contents lists available at ScienceDirect

Catalysis Today



journal homepage: www.elsevier.com/locate/cattod

Catalytic activity and stability of sulfonic-functionalized UiO-66 and MIL-101 materials in friedel-crafts acylation reaction

Pedro Leo^a, Neus Crespí^b, Carlos Palomino^b, Antonio Martín^a, Gisela Orcajo^c, Guillermo Calleja^c, Fernando Martinez^{a,*}

^a Department of Chemical and Environmental Technology, University Rey Juan Carlos, Tulipán s/n, Móstoles 28933, Spain

^b Department of Chemistry, University of the Balearic Islands, Cra. de Valldemossa, 07122, Spain

^c Department of Chemical, Energy and Mechanical Technology, University Rey Juan Carlos, Tulipán s/n, Móstoles 28933, Spain

ARTICLE INFO

Keywords: Sulfonic-acid catalysts MIL-101 UiO-66 Friedel-Crafts acylation anisole

ABSTRACT

Sulfonic-containing UiO-66 and MIL-101 MOF materials, prepared by direct synthesis with a sulfonic acidincluding benzene dicarboxylate (SO₃H-BDC) linker, have been evaluated as acid catalysts in Friedel–Crafts acylation of anisole with acetic anhydride. The catalytic activity of these materials was compared to other conventional acidic sulfonic heterogeneous catalysts, such as commercial Nafion-SAC-13 and Amberlyst-15. The catalytic performance of MOF materials was significantly dependent on their textural properties and the availability of sulfonic acid groups. MIL-101-SO₃H material displayed a remarkable anisole conversion and specific activity per sulfonic acid centre due to its open structure and multimodal pore size distribution. The inherent properties of MIL-101-SO₃H material allowed a more sustainable catalyst regeneration than those used for conventional heterogeneous catalysts due to the deposition of reagents and products, in particular polyacetylated compounds. MIL-101-SO₃H proved an easy recovery and reusability in successive runs without any loss of activity. These promising results evidenced the potential of MIL-101-SO₃H as an alternative catalyst for acid-catalyzed reactions.

1. Introduction

The replacement of homogeneous catalysis by heterogeneous systems is a relevant challenge in current industrial chemistry, particularly in traditional acid-catalyzed chemical processes [1]. A high number of liquid phase reactions of chemical manufacturing processes use acid catalysts, more commonly homogeneous conventional acids such as AlCl₃, HF, H₂SO₄, etc. The use of these types of catalysts is associated with unfriendly processes for the environment, like the generation of a large volume of corrosive and toxic wastes [2,3]. These acids are generally soluble in the reaction medium and decompose after reaction, being impossible to reuse them. On the other side, heterogeneous catalyst systems also present several drawbacks like poisoning, low active site accessibility or leaching of catalytic groups.

In the last years, many different types of materials have been used as heterogeneous acid catalysts. These materials can be classified concerning their Brønsted /Lewis acidity, the strength and number of acid centres and the matrix support, which is particularly important to achieve a successful heterogeneous catalyst [4]. Thus, the chemical and thermal stability, as well as the catalytic activity, are associated with the structure and composition of the support [5]. Porous solids are normally used as heterogeneous catalysts due to their high surface area and wide range of pore size, which facilitate the substrate accessibility to the active sites [6]. Zeolitic microporous materials were one the first materials used at an industrial scale, in particular, in fluid catalytic cracking (FCC) of petroleum crude oils [7]. Both Brønsted and Lewis acid sites occur in zeolites and their internal structure provides a high shape selectivity for reactants and/or products. For these reasons, zeolites are commonly used as selective acid heterogeneous catalysts in refining, petrochemical, and fine chemistry industries. Functionalized ordered mesoporous silica materials have also been widely used as acid heterogeneous catalysts (Brønsted and Lewis) due to the easy incorporation of a high number of different acid functionalities onto the support [4, 8–10], as well as the possibility of tuning the pore size to get high surface areas and pore volumes.

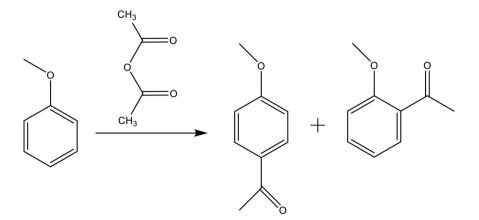
More recently, metal-organic frameworks (MOFs) have shown also

* Corresponding author. *E-mail address:* fernando.castillejo@urjc.es (F. Martinez).

https://doi.org/10.1016/j.cattod.2021.10.007

Received 9 July 2021; Received in revised form 20 September 2021; Accepted 6 October 2021 Available online 12 October 2021

^{0920-5861/© 2021} The Authors. Published by Elsevier B.V. This is an open access article under the CC BY-NC-ND license (http://creativecommons.org/licenses/by-nc-nd/4.0/).



Scheme 1. Simplified reaction scheme for the acylation of anisole with acetic anhydride.

great potential as heterogeneous catalysts. MOFs are an exciting class of crystalline materials built from metal ions (or metallic clusters) with bridging organic linkers [11,12]. Due to their large surface area, adjustable pore structure and active centres, MOFs have received much attention in the catalytic field [13-15]. Particularly, UiO-66 (Universitetet i Oslo) and MIL-101 (Materiaux de l'Institut Lavoisier) families are considered promising materials in heterogeneous catalysis [16-19] because of their excellent porosity, chemical stability and tunability of structural metals and functionalities. The UiO-66 structure consists of Zr₆O₄(OH)₄ clusters, which contain six-centred Zr cations and eight µ3-O bridges, connected by terephthalate ligands, resulting in a structure with fcu topology and microporous cages [18]. Meanwhile, the MIL-101 crystal structure is a metal(III) carboxylate built from trimers of metal octahedra sharing a common oxygen and are also linked by terephthalate ligands [20]. It should be noted that MIL-101 type materials possess mesoporous cages and, by appropriate thermal treatment, coordinatively unsaturated cationic sites (CUSs), which can act as catalytic active sites [21,22]. Although there has been much progress in Lewis acidic MOF-based catalysts, just scarce studies exist on the use of Brønsted acidic MOFs with moderate and superacidic strength as heterogeneous catalysts for organic reactions [23,24]. Among the different approaches developed to introduce Brønsted acidity into metal-organic frameworks, the preparation of sulfonic acid-functionalized MOFs is a promising alternative. For instance, sulfonic acid functional groups were successfully incorporated into Al-MIL-53-NH₂ by post-synthetic modification of the amino groups for the [4+2] cycloaddition of 2-vinyl-substituted phenols [25]. Following also a post-synthetic procedure, sulfonic acid functionalized IRMOF-3, MIL-101(Cr) and MIL-100(Fe) were prepared and applied for the synthesis of acrylonitriles [26], acetals [27] and biodiesel [28], respectively. On the other hand, the potential sulfonic acid-functionalized UiO-66, prepared by direct synthesis with sulfonic acid-containing benzene dicarboxylate (BDC) linker, has been studied and tested in the obtention of γ -valerolactone [29,30] and acylation of p-Xylene with benzoyl chloride [31]. Another example of sulfonic acid-functionalized MOF by in situ preparation using SO₃H-BDC linker is the MIL-101-SO₃H, which has shown excellent features to catalyze the liquid-phase Beckmann [32] rearrangement and Hantzsch reaction [33].

Friedel-Crafts acylation of aromatic compounds is an important synthetic route to obtain aromatic ketones mainly used as intermediates in the synthesis of fragrances, insecticides and pharmaceutical products [34]. These electrophilic acylations are catalyzed by Lewis or Brønsted acids. In recent years, numerous studies have been reported using acid heterogeneous catalysts as zeolites [35], metal oxides [36] and functionalized ordered mesoporous silica materials [37], but MOFs are not so frequently used in this reaction [31,38,39]'.

MOF materials were catalytically active due to the unsaturated Lewis acid sites of metal centres [38,39] but sulfonated UiO-66 demonstrated

an enhanced acid character of the catalyst through the introduction of additional Brønsted acid sites [31]. An important drawback associated with the use of heterogeneous acid systems in Friedel-Crafts acylation is a quick deactivation of the catalytic system due to the formation of poly-acetylated products that are strongly adsorbed on the acid centres.

In this work, we report the potential of sulfonic acid-functionalized UiO-66 and MIL-101 materials, prepared by direct synthesis with a sulfonic acid-containing benzene dicarboxylate (SO₃H-BDC) linker, as heterogeneous catalysts in the Friedel–Crafts acylation reaction of anisole using acetic anhydride as acylation agent. The catalytic activity of these materials has been compared to other conventional acidic sulfonic heterogeneous catalysts, such as commercial Nafion-SAC-13 and Amberlyst-15.

2. Experimental section

2.1. Chemicals

Methanol (\geq 99.8%), N,N'-dimethylacetamide (DMA, (\geq 99.5%), ethanol (\geq 99.8%), and hydrochloric acid (HCl, 37.0%) were obtained from Scharlau. Monosodium 2-sulfoterephthalic acid (BDC-SO₃Na, >98%) was procured from Tokyo Chemical Industry. Zirconyl chloride octahydrate (ZrOCl₂·H₂O, \geq 99%) was acquired from Merck. Chromium trioxide (CrO₃, \geq 99%) and formic acid (\geq 99%) were obtained from Sigma-Aldrich. Nafion-SAC-13 composite and Amberlyst-15 resin were also supplied by Sigma-Aldrich.

2.2. Synthesis of UiO-66-SO₃H and MIL-101-SO₃H

UiO-66-SO₃H and MIL-101-SO₃H were synthesized by a solvothermal route following similar procedures previously described [40, 41]. Briefly, UiO-66-SO₃H was prepared by mixing 1 g of ZrOCl₂.8 H₂O and 0.83 g of BDC-SO₃Na in a solution of 11.7 mL of formic acid and 40 mL of DMA. The mixture was stirred for 30 min, transferred to a 100 mL Teflon-lined stainless-steel autoclave and heated at 423 K for 24 h. The resulting white solid was collected by centrifugation, washed with ethanol and dried under vacuum. For the preparation of MIL-101-SO₃H, 3.35 g of BDC-SO₃Na and 1.25 g of CrO₃ were mixed in 50 mL of water. Then, 0.91 g of concentrated HCl were added to the mixture with constant stirring. The mixture was introduced to a 100 mL autoclave and heated at 453 K for 6 days. The reaction product was separated by filtration and washed with deionized water and methanol. To purify the green solid, it was washed with 50 mL of ethanol at 373 K for 24 h.

2.3. Characterization

X-ray diffraction (XRD) patterns were obtained using Cu K_{α} radiation on a Bruker D8 Advance diffractometer. Nitrogen adsorption isotherms

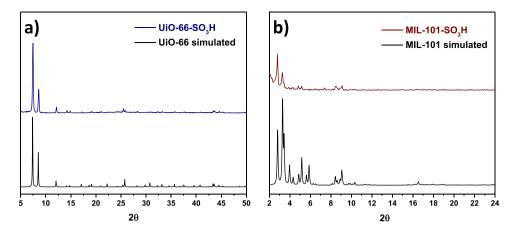


Fig. 1. Powder X-ray diffraction patterns of simulated and experimental (a) UiO-66-SO₃H and (b) MIL-101-SO₃H. Simulated diffractograms of UiO-66 and MIL-101 structures were obtained from their crystallographic data [42,43].

were measured at 77 K by using a TriStar II (Micromeritics) gas adsorption analyzer. The samples were previously outgassed at 413 K overnight. The isotherms were analyzed by using the Brunauer-Emmett-Teller (BET) method to determine the specific surface area and the twodimensional non-local density functional theory (2D-NLDFT) model for the determination of the pore size distribution. Simultaneous thermogravimetry and derivative thermogravimetric analyses (TGA/DTG) were carried out under a nitrogen atmosphere with an airflow of 100 mL min⁻¹ at a heating rate of 5 °C/min up to 800 °C, using a TA Instruments SDT 2860 apparatus. For IR experiments, thin self-supported wafers of the samples were prepared and degassed inside an IR cell under dynamic vacuum at 453 K for 7 h. After this thermal treatment, FTIR spectra of the MOF samples, before and after carbon monoxide adsorption, were recorded using a Bruker Vertex 80 v spectrophotometer working at 3 cm⁻¹ resolution to study the acid sites of the samples. The presence of S in the reaction media was determined by Inductively Coupled Plasma Atomic Emission Spectroscopy (ICP-AES) using a Varian Vista AX Instrument. Elemental analyses of the catalysts for C, H, N, and S were carried out with a PerkinElmer 240 C elemental analyzer.

2.4. Reaction procedure

In order to evaluate the catalytic performance of UiO-66-SO₃H and MIL-101-SO₃H materials, the acylation of anisole with acetic anhydride to form methoxyacetophenones (MAPs) was studied as a reference acidcatalyzed reaction (Scheme 1). All the catalytic experiments were carried out under N2 atmosphere in a round bottom flask placed in a silicone bath. Reactants and the catalyst were charged at room temperature, and then heated up to 423 K. Equimolar anisole/acetic anhydride molar ratio, 1.25 wt% of catalyst relative to anisole mass and absence of solvent were used. The stirring was fixed at 500 rpm to avoid diffusional limitations. Note that MOF materials employed as catalysts were activated under vacuum at 423 K for 2 h before being used in the reaction. Aliquots were withdrawn at selected reaction times of 1 and 5 h. Anisole and o- and p-MAPs were quantified by gas chromatography, using a GC-3900 Varian chromatograph equipped with a CPSIL 8 CB capillary column (30 m \times 0.25 mm, film thickness 0.25 µm) and a flame ionization detector (FID). Sulfolane was used as an internal standard and all samples were analyzed twice.

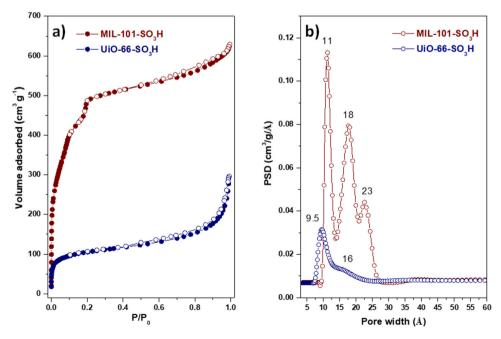


Fig. 2. (a) Nitrogen adsorption-desorption isotherms and (b) pore size distribution of MIL-101-SO₃H and UiO-66-SO₃H.

Table 1

Table 2

Physicochemical properties sulfonic acid-MOF and reference catalysts.

Sample	$S_{BET} (m^2 g^{-1})$	V _p (cm ³ g ⁻¹)	Pore width (Å)	(mmol S/g) ^a
UiO-66-SO ₃ H	390	0.4	9.5 / 16	0.91
MIL-101	1986	1.19	12/ 18 / 23	-
MIL-101-SO ₃ H	1506	0.95	11/ 18 / 23	0.68
SAC-13	200	0.43	100	0.13
Amberlyst-15	50	0.40	300	4.80

^a Sulfur content calculated from elemental analysis.

Catalytic performance of acid sulfonic acid-MOF and reference catalysts.

Sample	Anisole conversion		Specific Activity ^a	
	1 h	5 h	1 h	5 h
UiO-66-SO ₃ H	0.3	0.5	3.3	5.5
MIL-101	0.4	0.9	-	-
MIL-101-SO3H	9.7	14.8	81.5	113.4
Amberlyst-15	11.5	28	13.6	34.6
SAC-13	8.5	13.1	399.1	612.3

^a Specific activity as reacted mmol of anisole per mmol of sufonic acid site.

3. Results

3.1. Characterization of the synthesized materials

Fig. 1 shows the powder X-ray diffraction patterns of obtained UiO-66-SO₃H and MIL-101-SO₃H materials. Both X-ray diffractograms showed high crystallinity being in fair agreement with the simulated diffraction patterns of UiO-66 and MIL-101 phases. Nitrogen adsorptiondesorption isotherms at 77 K for UiO-66-SO₃H and MIL-101-SO₃H samples are depicted in Fig. 2a. Both materials showed a significant nitrogen uptake at lower P/P_0 values (<0.1), which indicates the presence of micropores. Their textural properties -including reference SAC-13 and Amberlyst-15 catalysts- are summarized in Table 1. It was evidenced a higher surface area and total pore volume for MIL-101-SO₃H material, as reported in the literature [11,12,27]. Regarding their pore size distribution (Fig. 2b), UiO-66-SO $_3$ H has most of the pores with a diameter centred near 9.5 Å and a small amount centred at 16 Å, while MIL-101-SO₃H exhibits a multimodal pore size distribution (micropores and mesopores), with three maxima at 11, 18 and 23 Å. In addition, the presence of the sulfonic groups in the synthesized materials was confirmed by the sulfur content measured through elemental analysis, showing values of 0.68 and 0.91 mmol S/g for MIL-101-SO₃H and UiO-66-SO₃H, respectively.

3.2. Evaluation of catalytic activity and stability

Acid-based UiO-66-SO3H and MIL-101-SO3H materials were tested as heterogeneous acid catalysts in the acylation of anisole using acetic anhydride as the acylating agent. For comparison purposes, two commercial acid catalysts were also tested: SAC-13 (perfluorosulfonic acid resin Nafion support over macroporous amorphous silica) and Amberlyst-15 (macro reticular polystyrene-based ion exchange resin with strongly acidic sulfonic groups). Textural properties and sulfur concentration of all these materials are shown in Table 1. The catalytic activity was assessed at selected reaction conditions according to our previous work [44]: temperature 423 K, equimolar anisole/acetic anhydride molar ratio, 1.25 wt% of catalyst relative to anisole mass and absence of solvent. Table 2 shows the catalytic performance of all materials in terms of the overall anisole conversion and specific activity considering the content of sufonic-acid sites at 1 h and 5 h of reaction time. As shown, UiO-66-SO₃H displays a low anisole conversion even after 5 h of reaction time. This fact is attributed to the limited availability of the acid active sites within its microporous structure. It is

well-known that textural properties and the internal structure of the heterogeneous catalysts are key factors for the catalytic reaction [4]. The UiO-66-SO₃H material showed a pore size distribution centred at 9.5 Å which is probably hindered the diffusion of reactants through the porous system to reach the acid sites. For this reason, this material was dismissed for further experiments. On the other hand, MIL-101-SO₃H material achieved values of anisole conversion of 9.7% and 14.8%, for 1 h and 5 h, respectively, as well as a high selectivity (over 92%) towards the p-MAP product. The catalytic activity of MIL-101-SO₃H can be due to sulfonic Brønsted acid sites but also unsaturated chromium metal centres as Lewis acid sites. It is well known that both type of acid sites can catalyze acylation reactions [45]. Measurements of CO adsorption using ultrahigh vacuum IR spectroscopy evidenced characteristic signals of Brønsted and Lewis acid sites at 2160 cm⁻¹ and 2200 cm⁻¹, respectively (see Fig. S1). In order to assess the potential catalytic activity of unsaturated chromium acid centres, the same catalytic test was performed using the MIL-101 material prepared with a non-sulfonated terephthalic acid as linker [46]. A dramatically decrease of activity was observed for the MIL-101 material, achieving hardly 0.9% of anisole conversion after 5 h of reaction (Table 2). Thus, this result evidenced that sulfonic acid groups, as Brønsted acid sites, are responsible for the acylation of anisole.

The catalytic activity of MIL-101-SO₃H in terms of the anisole conversion was similar to commercial material SAC-13, characterized as a perfluorosulfonic acid-based catalyst [44]. In contrast, the commercial Amberlyst-15 material exhibited a higher anisole conversion (28% after 5 h of reaction). This fact is mainly attributed to the higher content of sulfonic-acid sites (4.8 mmol S/g) compared to SAC-13 (0.13 mmol S/g) or MIL-101-SO₃H (0.68 mmol S/g) as well as the lower diffusion constraints in its open macroporous structure. However, it must be noted the recommended maximum operating temperature for this polymeric resin is 393 K and the reaction temperature used in this case for the acylation reaction was 423 K, so the stability of Amberlyst-15 catalyst was not completely guaranteed. Regarding the selectivity to the p-MAP product, both commercial catalysts also showed selectivity values higher than 92% as the MOFs materials. On the other hand, specific activities in terms of mmol of converted anisole per mmol of S were calculated (Table 2) in order to compare the catalytic performance considering the different content of sulfonic acid groups. In this case, the catalysts with higher specific activities were SAC-13 (399 and 612 mmol anisole/mmol S for 1 h and 5 h of reaction time, respectively) and MIL-101-SO₃H (82 and 113 mmol anisole/mmol S for 1 h and 5 h of reaction time, respectively). Amberlyst-15, although providing the highest conversion of anisole, had the lowest activity per acid centre. These results evidenced a relevant anisole conversion of MIL-101-SO₃H, although with a lower specific activity per mmol of acid centres as compared to the SAC-13 material. This fact is attributed to the different nature of the acid centres. The acid strength of perfluorosulfonic acid groups in the commercial SAC-13 material is supposed to be superior to that of other sulfonated materials such as the MIL-101-SO₃H catalyst due to the presence of the perfluorocarbon chain, in particular to the fluorine atoms in α -position to the sulfonic centres [47]. There are previous works based on studies of ammonia adsorption calorimetry that corroborate this statement according to the higher ammonia absorbing up to saturation coverage (ΔH_{ads} (NH₃)) of perfluorosulfonic acid groups (values between -158 and -162 kJ/mol) as compared to sulfonic acid groups of sulfonated materials (values between -110 and -116 kJ/mol) [48,49].

It must be also pointed out that the catalysts showed a moderate increase of the anisole conversion for the longer reaction times (5 h) as compared to the remarkable values achieved at the early reaction time of 1 h. This behaviour is quite usual, as a result of partial deactivation of heterogeneous catalysts in Friedel-Crafts acylation reactions due to the formation of poly-acetylated compounds that are adsorbed over the acid centres [50]. Interestingly, this fact seems to be more accentuated in SAC-13 catalyst and it is likely associated to the higher acid strength of

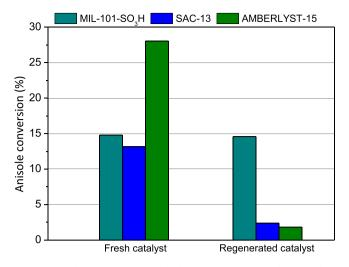


Fig. 3. Catalytic performance of fresh and regenerated catalysts at 5 h.

perfluorosulfonic acid sites. In contrast, the sulfonated Amberlyst-15 resin showed a less significant deactivation, probably due to the high concentration of active centres and hence high ratio of active centres to the acylating agent.

Concerning the stability of the MIL-101-SO₃H material in the acidcatalyzed reaction of anisole, X-ray diffraction analysis of the material after the reaction (shown in SI, Fig. S2), did not evidence variations of the characteristic diffraction peaks of the pristine phase. Additionally, the sulfur content in the material remained constant after the reaction, discarding the leaching of sulfonic acid to the reaction medium (results also shown in SI, Table S2) and therefore the potential homogeneous contribution to the catalytic activity.

3.3. Regeneration and reuse of catalysts

Thermogravimetric analysis of the recovered catalysts after reaction (results shown in SI, Fig. S3) evidenced the presence of organic compounds (reagents and poly-acetylated products) adsorbed on the catalyst surface. Previous works of evaluation of heterogeneous catalysts for Friedel-Crafts acylation have proven that spent catalysts can be regenerated by calcination at high temperature or by extraction with boiling HNO₃ solution [51,52]. These regeneration treatments are not sustainable from an environmental and economic point of view. In this sense, the use of MOFs as acid catalysts in this reaction allows the use of more sustainable regeneration treatments in order to maintain its catalytic activity. In this work, a new alternative has been explored based on the regeneration of the catalysts by washing with acetone and ethanol to remove weakly adsorbed compounds and further thermal activation at

373 K for 1 h under vacuum to remove stronger coordinated molecules. The results of the anisole conversion for the initial and regenerated catalysts after a first catalytic run are shown in Fig. 3. Interestingly, the catalytic activity of MIL-101-SO₃H material was remained constant after regeneration, while both commercial SAC-13 and Amberlyst-15 catalysts could not recover the initial activity with a significant decrease of activity. Thus, for the commercial materials, the regeneration procedure carried out is not effective to eliminate potential poly-acetylated by-products generated during the first use.

Additionally, four successive catalytic runs were carried out for the MIL-101-SO₃H material (Fig. 4a). using the same reaction conditions previously tested (423 K, equimolar anisole/acetic anhydride molar ratio, 1.25 wt% of catalyst relative to anisole mass). As it can be seen in Fig. 4a, there was no significant loss of activity along with the four cycles of 5 h of reaction, maintaining an anisole conversion near 15%. To assess the MOF structure stability, X-ray diffraction patterns of the recovered catalyst after some cycles were evaluated (second and fourth ones, Fig. 4b). These results evidenced that the structure remains stable after regeneration in successive catalytic runs. Moreover, the recovery of the solid catalyst was practically complete after each cycle. Additionally, no sulfur was detected in the liquid reaction medium confirming the stability of the catalyst and non-traces of sulfonated linker that could activate homogeneous catalytic reactions. All these results proved that MIL-101-SO₃H material is catalytically active, easy to recover and regenerate, and effective for successive reaction cycles in this catalytic system. Therefore, MIL-101-SO₃H material is considered a potential attractive acid heterogeneous catalyst to be tested in other acidcatalyzed reactions.b).

4. Conclusions

MIL-101-SO₃H and UiO-66-SO₃H materials have been evaluated as acid heterogeneous catalysts for Friedel-Craft acylation of anisole with acetic anhydride. The catalytic activity of MIL-101-SO3H proves the presence of available active sulfonic-acid sites with a remarkable specific activity in terms of anisole conversion. The contribution of Lewis acid sites from unsaturated chromiun centres in the acvlation of anisole at the studied reaction conditions can be discarded, according to the low activity of the non-sulfonated MIL-101 material. In contrast, UiO-66-SO₃H showed a poor anisole conversion due to a lower specific surface area and a porous framework that seems to hinder the accessibility of reagents to its acid active sites. The MIL-101-SO₃H material has achieved an overall performance in terms of anisole conversion slightly higher than those obtained for reference commercial perflurosufonic acid-based catalyst, SAC-13. In terms of selectivity towards the p-MAP product, MIL-101-SO₃H material and commercial reference catalysts (perfluorosulfonic SAC-13 and sulfonated Amberlyst-15 resin) showed values higher than 92%. Moreover, the MIL-101-SO3H material was successfully regenerated by a sustainable method for removing reagents

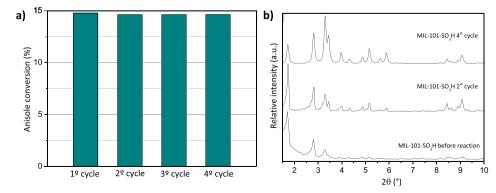


Fig. 4. a) Catalytic activity of MIL-101-SO₃H in consecutive reaction cycles of acylation of anisole. b) X-ray diffraction patterns of fresh and used MIL-101-SO₃H catalyst after consecutive reactions.

and poly-acetylated products, maintaining its catalytic activity and crystalline structure after 4 successive reaction cycles of 5 h. These results make MIL-101-SO₃H a promising greener and effective material for acid-catalyzed chemical reactions.

CRediT authorship contribution statement

Pedro Leo: Conceptualization, Methodology, Investigation, Formal analysis, Writing – original draft. **Neus Crespí:** Conceptualization, Methodology, Investigation, Formal analysis, Writing – original draft. **Carlos Palomino:** Conceptualization, Methodology, Investigation, Formal analysis, Writing – original draft. **Antonio Martin:** Conceptualization, Methodology, Investigation Superivision, Writing – original draft, Writing – review & editing. **Gisela Orcajo:** Conceptualization, Methodology, Investigation Superivision, Writing – review & editing. **Guillermo Calleja:** Supervision, Writing – review & editing, Funding acquisition. **Fernando Martínez** Conceptualization, Methodology, Formal analysis, Resources, Writing – original draft, Writing – review & editing, Funding acquisition.

Declaration of Competing Interest

The authors declare that they have no known competing financial interests or personal relationships that could have appeared to influence the work reported in this paper.

Acknowledgments

The authors thank the Spanish Ministry of Science and Innovation and the Spanish State Research Agency for the financial support (Project PGC2018-099296-B-I00). N.C. acknowledges the support from the Spanish Ministry of Science and Innovation (FPU pre-doctoral fellowship).

Appendix A. Supporting information

Supplementary data associated with this article can be found in the online version at doi:10.1016/j.cattod.2021.10.007.

References

- Sheldon A., van B.H. Fine Chemicals Through Heterogeneous Catalysis. (2002). doi: (10.1002/9783527612963).
- [2] Clark, J. & Macquarrie, D. Handbook of Green Chemistry and Technology. Handbook of Green Chemistry and Technology (2007). doi: (10.1002/9780470988305).
- [3] M. Hamza, M. Ayoub, R.B. Shamsuddin, A. Mukhtar, S. Saqib, I. Zahid, M. Ameen, S. Ullah, A.G. Al-Sehemi, M. Ibrahim, A review on the waste biomass derived catalysts for biodiesel production, Environ. Technol. Innov. 21 (2021), 101200.
- [4] P. Gupta, S. Paul, Solid acids: green alternatives for acid catalysis, Catal. Today 236 (2014) 153–170.
- [5] F. Saad, J.D. Comparot, R. Brahmi, M. Bensitel, L. Pirault-Roy, Influence of acidbase properties of the support on the catalytic performances of Pt-based catalysts in a gas-phase hydrogenation of acetonitrile, Appl. Catal. A Gen. 544 (2017) 1–9.
- [6] X.S. Zhao, X.Y. Bao, W. Guo, F.Y. Lee, Immobilizing catalysts on porous materials, Mater. Today 9 (2006) 32–39.
- [7] J.K. Francis, E. Higgins, Permanent peripheral neuropathy: A case report on a rare but serious debilitating side-effect of fluoroquinolone administration, J. Investig. Med. High. Impact Case Rep. 2 (2014) 175–188.
- [8] R. Van Grieken, F. Martínez, G. Morales, A. Martín, Nafion-modified large-pore silicas for the catalytic acylation of anisole with acetic anhydride, Ind. Eng. Chem. Res. 52 (2013) 10145–10151.
- [9] A. El Kadib, A. Finiels, D. Brunel, Sulfonic acid functionalised ordered mesoporous materials as catalysts for fine chemical synthesis, Chem. Commun. 49 (2013) 9073–9076.
- [10] J.A. Melero, R. van Grieken, G. Morales, Advances in the synthesis and catalytic applications of organosulfonic-functionalized mesostructured materials, Chem. Rev. 106 (2006) 3790–3812.
- [11] L. Jiao, J.Y.R. Seow, W.S. Skinner, Z.U. Wang, H.L. Jiang, Metal–organic frameworks: structures and functional applications, Mater. Today 27 (2019) 43–68.
- [12] S. Abednatanzi, P. Gohari Derakhshandeh, H. Depauw, F.X. Coudert, H. Vrielinck, P. Van Der Voort, K. Leus, Mixed-metal metal-organic frameworks, Chem. Soc. Rev. 48 (2019) 2535–2565.

- [13] Guo Jun, Qin Yutian, Zhu Yanfei, Zhang Xiaofei, Long Chang, Z. M, T. Z, Metal–organic frameworks as catalytic selectivity regulators for organic transformations, Chem. Soc. Rev. (2021).
- [14] K. Rui, G. Zhao, Y. Chen, Y. Lin, Q. Zhou, J. Chen, J. Zhu, W. Sun, W. Huang, S. X. Dou, Hybrid 2D dual-metal-organic frameworks for enhanced water oxidation catalysis, Adv. Funct. Mater. 28 (2018) 1–9.
- [15] A. Dhakshinamoorthy, Z. Li, H. Garcia, Catalysis and photocatalysis by metal organic frameworks, Chem. Soc. Rev. 47 (2018) 8134–8172.
- [16] Q. Guo, L. Ren, P. Kumar, V.J. Cybulskis, K.A. Mkhoyan, M.E. Davis, M. Tsapatsis, A chromium hydroxide/MIL-101(Cr) MOF composite catalyst and its use for the selective isomerization of glucose to fructose, Angew. Chem. Int. Ed. 57 (2018) 4926–4930.
- [17] C. Vallés-García, E. Gkaniatsou, A. Santiago-Portillo, M. Giménez-Marqués, M. Álvaro, J.M. Greneche, N. Steunou, C. Sicard, S. Navalón, C. Serre, H. García, Design of stable mixed-metal MIL-101(Cr/Fe) materials with enhanced catalytic activity for the Prins reaction, J. Mater. Chem. A 8 (2020) 17002–17011.
- [18] A. Dhakshinamoorthy, A. Santiago-Portillo, A.M. Asiri, H. Garcia, Engineering UiO-66 Metal Organic Framework for Heterogeneous Catalysis, ChemCatChem 11 (2019) 899–923.
- [19] C. Caratelli, J. Hajek, F.G. Cirujano, M. Waroquier, F.X. Llabrés i Xamena, V. Van Speybroeck, Nature of active sites on UiO-66 and beneficial influence of water in the catalysis of Fischer esterification, J. Catal. 352 (2017) 401–414.
- [20] Llewellyn, P.L. et al. Llewellyn2008. 7245-7250 (2008).
- [21] Y.K. Hwang, D.Y. Hong, J.S. Chang, H. Seo, M. Yoon, J. Kim, S.H. Jhung, C. Serre, G. Férey, Selective sulfoxidation of aryl sulfides by coordinatively unsaturated metal centres in chromium carboxylate MIL-101, Appl. Catal. A Gen. 358 (2009) 249–253.
- [22] J. Sun, G. Yu, Q. Huo, Q. Kan, J. Guan, Epoxidation of styrene over Fe(Cr)-MIL-101 metal-organic frameworks, RSC Adv. 4 (2014) 38048–38054.
- [23] J. Jiang, O.M. Yaghi, Brønsted acidity in metal-organic frameworks, Chem. Rev. 115 (2015) 6966–6997.
- [24] W. Gong, Y. Liu, H. Li, Y. Cui, Metal-organic frameworks as solid Brønsted acid catalysts for advanced organic transformations, Coord. Chem. Rev. 420 (2020), 213400.
- [25] R. Li, Y. Jiang, J. Zhao, D. Ramella, Y. Peng, Y. Luan, Development of a Brønsted acid Al-MIL-53 metal-organic framework catalyst and its application in [4 + 2] cycloadditions, RSC Adv. 7 (2017) 34591–34597.
- [26] R.A. Rather, Z.N. Siddiqui, Sulfonic acid functionalized metal-organic framework (S-IRMOF-3): A novel catalyst for sustainable approach towards the synthesis of acrylonitriles, RSC Adv. 9 (2019) 15749–15762.
- [27] S.S. Mortazavi, A. Abbasi, M. Masteri-Farahani, F. Farzaneh, Sulfonic Acid Functionalized MIL-101(Cr) Metal-Organic Framework for Catalytic Production of Acetals, ChemistrySelect 4 (2019) 7495–7501.
- [28] F. Liu, X. Ma, H. Li, Y. Wang, P. Cui, M. Guo, H. Yaxin, W. Lu, S. Zhou, M. Yu, Dilute sulfonic acid post functionalized metal organic framework as a heterogeneous acid catalyst for esterification to produce biodiesel, Fuel 266 (2020), 117149.
- [29] Y. Kuwahara, H. Kango, H. Yamashita, Catalytic Transfer Hydrogenation of Biomass-Derived Levulinic Acid and Its Esters to γ-Valerolactone over Sulfonic Acid-Functionalized UiO-66, ACS Sustain. Chem. Eng. 5 (2017) 1141–1152.
- [30] Z. Lin, X. Cai, Y. Fu, W. Zhu, F. Zhang, Cascade catalytic hydrogenation-cyclization of methyl levulinate to form γ-valerolactone over Ru nanoparticles supported on a sulfonic acid-functionalized UiO-66 catalyst, RSC Adv. 7 (2017) 44082–44088.
- [31] Y.M. Chung, H.Y. Kim, W.S. Ahn, Friedel-crafts acylation of p-Xylene over sulfonated zirconium terephthalates, Catal. Lett. 144 (2014) 817–824.
- [32] Q. Niu, M. Liu, Z. Xiao, X. Yuan, J. Wu, In situ sulfonic acid-functionalized MIL-101 (Cr) catalyzed liquid-phase Beckmann rearrangement of cyclohexanone oxime, Microporous Mesoporous Mater. 297 (2020), 110031.
- [33] N. Devarajan, P. Suresh, MIL-101-SO3H metal-organic framework as a Brønsted acid catalyst in Hantzsch reaction: An efficient and sustainable methodology for one-pot synthesis of 1,4-dihydropyridine, N. J. Chem. 43 (2019) 6806–6814.
- [34] G. Sartori, R. Maggi, Use of solid catalysts in Friedel Crafts acylation reactions, Chem. Rev. 106 (2006) 1077–1104.
- [35] M. Bejblová, D. Procházková, J. Čejka, Acylation reactions over zeolites and mesoporous catalysts, ChemSusChem 2 (2009) 486–499.
- [36] G. Losfeld, V. Escande, P. Vidal De La Blache, L. L'Huillier, C. Grison, Design and performance of supported Lewis acid catalysts derived from metal contaminated biomass for Friedel-Crafts alkylation and acylation, Catal. Today 189 (2012) 111–116.
- [37] J. Mortier, Arene chemistry: Reaction mechanisms and methods for aromatic compounds, Arene Chem. React. Mech. Methods Aromat. Compd. 121 (2015) 1–959, https://doi.org/10.1002/9781118754887.
- [38] G. Calleja, R. Sanz, G. Orcajo, D. Briones, P. Leo, F. Martínez, Copper-based MOF-74 material as effective acid catalyst in Friedel-Crafts acylation of anisole, Catal. Today 227 (2014) 130–137.
- [39] E. Rahmani, M. Rahmani, Al-Based MIL-53 Metal Organic Framework (MOF) as the New Catalyst for Friedel-Crafts Alkylation of Benzene, Ind. Eng. Chem. Res. 57 (2018) 169–178.
- [40] Todd, L. Accepted manuscript Development Accepted manuscript. 1–33 (2015).
- [41] G. Akiyama, R. Matsuda, H. Sato, M. Takata, S. Kitagawa, Cellulose hydrolysis by a new porous coordination polymer decorated with sulfonic acid functional groups, Adv. Mater. 23 (2011) 3294–3297.
- [42] Q. Yang, V. Guillerm, F. Ragon, A.D. Wiersum, P.L. Llewellyn, C. Zhong, T. Devic, C. Serre, G. Maurin, CH₄ storage and CO₂ capture in highly porous zirconium oxide based metal–organic frameworks, Chem. Commun. 48 (2012) 9831–9833.

P. Leo et al.

Catalysis Today 390-391 (2022) 258-264

- [43] O.I. Lebedev, F. Millange, C. Serre, G. Van Tendeloo, G. Férey, First direct imaging of giant pores of the metal-organic framework MIL-101, Chem. Mater. 17 (2005) 6525–6527.
- [44] F. Martínez, G. Morales, A. Martín, R. van Grieken, Perfluorinated Nafion-modified SBA-15 materials for catalytic acylation of anisole, Appl. Catal. A Gen. 347 (2008) 169–178.
- [45] M. Koehle, Z. Zhang, K.A. Goulas, S. Caratzoulas, D.G. Vlachos, R.F. Lobo, Acylation of methylfuran with BrØnsted and Lewis acid zeolites, Appl. Catal. A Gen. 564 (2018) 90–101.
- [46] M.S. Alivand, M. Shafiei-Alavijeh, N.H.M.H. Tehrani, E. Ghasemy, A. Rashidi, S. Fakhraie, Facile and high-yield synthesis of improved MIL-101(Cr) metalorganic framework with exceptional CO₂ and H₂S uptake; the impact of excess ligand-cluster, Microporous Mesoporous Mater. 279 (2019) 153–164.
- [47] P.F. Siril, A.D. Davison, J.K. Randhawa, D.R. Brown, Acid strengths and catalytic activities of sulfonic acid on polymeric and silica supports, J. Mol. Catal. A Chem. 267 (2007) 72–78.

- [48] P.F. Siril, D.R. Brown, Acid site accessibility in sulfonated polystyrene acid catalysts: calorimetric study of NH3 adsorption from flowing gas stream, J. Mol. Catal. A Chem. 252 (2006) 125–131.
- [49] A. Molnar, Nafion silica nanocomposites: a new generation of water-tolerant solid acids of high efficiency — an update, Curr. Org. Chem. 15 (2011) 3928–3960.
- [50] D. Rohan, C. Canaff, E. Fromentin, M. Guisnet, Acetylation of anisole by acetic anhydride over a HBEA zeolite - origin of deactivation of the catalyst, J. Catal. 177 (1998) 296–305.
- [51] V.S.R. Sarsani, C.J. Lyon, K.W. Hutchenson, M.A. Harmer, B. Subramaniam, Continuous acylation of anisole by acetic anhydride in mesoporous solid acid catalysts: reaction media effects on catalyst deactivation, J. Catal. 245 (2007) 184–190.
- [52] J.A. Melero, R. Van Grieken, G. Morales, V. Nuño, Friedel Crafts acylation of aromatic compounds over arenesulfonic containing mesostructured SBA-15 materials, Catal. Commun. 5 (2004) 131–136.